Department Enrollment

Enrollment by Term

FA03	FA04	FA05	FA06	FA07	SP04	SP05	SP06	SP07	SP08
81	72	61	76	37	93	75	74	79	71

Enrollment by Gender

	2003/04		2004/05		2005/06		2006/07		2007/08		Change 06/07-07/08	5 Year Row Total & Average	
Female	103	64%	104	77%	91	73%	110	76%	79	76%	-28%	487	73%
Male	57	35%	28	20%	29	24%	35	23%	24	24%	-31%	173	26%
Unreported	1	1%	4	3%	4	3%	1	1%			-100%	10	1%
Column Total	**161**	**100%**	**136**	**100%**	**124**	**100%**	**146**	**100%**	**103**	**100%**	**-29%**	**670**	**100%**

Enrollment by Ethnicity

	2003/04		2004/05		2005/06		2006/07		2007/08		Change 06/07-07/08	5 Year Row Total & Average	
African American	21	12%	10	6%	7	5%	20	13%	4	2%	-80%	62	8%
Asian	35	21%	36	25%	28	21%	31	20%	15	13%	-52%	145	20%
Filipino	28	17%	31	22%	28	21%	32	19%	25	25%	-22%	144	21%
Hispanic	28	15%	28	18%	32	23%	27	17%	30	25%	11%	145	19%
Native American			1	1%	1	1%	1	1%			-100%	3	0%
Other	10	6%	5	4%	5	4%	2	1%	2	2%	0%	24	3%
White	44	24%	30	20%	24	17%	35	24%	22	23%	-37%	155	22%
Unreported	8	5%	6	4%	10	8%	7	4%	10	10%	43%	41	6%
Column Total	**174**	**100%**	**147**	**100%**	**135**	**100%**	**155**	**100%**	**108**	**100%**	**-30%**	**719**	**100%**

Enrollment by Age

	2003/04		2004/05		2005/06		2006/07		2007/08		Change 06/07-07/08	5 Year Row Total & Average	
Under 18	5	3%	2	1%	3	2%	3	2%			-100%	13	2%
Age 18-22	112	71%	100	73%	87	72%	116	83%	70	75%	-40%	485	75%
Age 23-28	30	19%	24	19%	25	20%	16	10%	23	20%	44%	118	17%
Age 29-39	9	5%	5	4%	5	4%	2	2%	7	5%	250%	28	4%
Age 40-49	4	1%	4	2%	4	2%	7	2%	2	0%	-71%	21	1%
Age 50-59	1	1%	1	1%	1	0%	2	1%	1	1%	-50%	6	1%
Age 60+	1	0%										1	0%
Column Total	**162**	**100%**	**136**	**100%**	**125**	**100%**	**146**	**100%**	**103**	**100%**	**-29%**	**672**	**100%**

Source: SMCCCD Data Warehouse

*Note: Counts and percents are based on census figures for summer, fall and spring except where noted.
**Note: The variations in total numbers each year within the demographic segments are due to changes students make from term to term in reporting their demographic status.

Enrollment by Status

	2003/04		2004/05		2005/06		2006/07		2007/08		Change 06/07-07/08	5 Year Row Total & Averag	
Continuing	111	66%	95	67%	94	75%	106	71%	73	69%	-31%	479	69%
Currently K-12							1	1%			-100%	1	0%
First-Time	23	13%	13	10%	12	10%	18	12%	8	11%	-56%	74	11%
First-Time Transfer	17	11%	11	8%	12	10%	15	12%	10	13%	-33%	65	11%
Returning	11	7%	13	8%	7	5%	7	3%	9	5%	29%	47	6%
Returning Transfer	5	3%	10	7%	1	1%	2	1%	4	3%	100%	22	3%
Column Total	**167**	**100%**	**142**	**100%**	**126**	**100%**	**149**	**100%**	**104**	**100%**	**-30%**	**688**	**100%**

Enrollment by Course-Taking Pattern (Fall and Spring only)

	2003/04		2004/05		2005/06		2006/07		2007/08		Change 06/07-07/08	5 Year Row Total & Average	
Day	104	63%	99	68%	90	71%	107	76%	79	76%	-26%	479	71%
Evening	55	31%	34	24%	34	23%	39	22%	20	17%	-49%	182	24%
Day and Evening	8	6%	10	8%	7	6%	2	2%	7	7%	250%	34	6%
Column Total	**167**	**100%**	**143**	**100%**	**131**	**100%**	**148**	**100%**	**106**	**100%**	**-28%**	**695**	**100%**

Enrollment by Educational Goal

	2003/04		2004/05		2005/06		2006/07		2007/08		Change 06/07-07/08	5 Year Row Total & Average	
Transfer	108	64%	99	74%	91	74%	108	74%	65	65%	-40%	471	70%
AA/AS w/o Transfer	17	9%	14	8%	11	9%	5	3%	5	5%	0%	52	7%
Certificate w/o Transfer	2	1%	5	4%	1	1%			3	3%		11	2%
Acquire/Update Job Skills	9	6%	4	3%	2	2%	6	2%	3	3%	-50%	24	3%
Educational Development	5	4%	3	2%	2	1%	4	2%	5	5%	25%	19	3%
Improve Basic Skills							2	2%			-100%	2	0%
Undecided	24	16%	13	9%	17	13%	21	17%	7	4%	-67%	82	12%
Unreported									16	15%		16	3%
Column Total	**165**	**100%**	**138**	**100%**	**124**	**100%**	**146**	**100%**	**104**	**100%**	**-29%**	**677**	**100%**

Source: SMCCCD Data Warehouse

*Note: Counts and percents are based on census figures for summer, fall and spring except where noted.
**Note: The variations in total numbers each year within the demographic segments are due to changes students make from term to term in reporting their demographic status.

Fashion Merchandising Department
2003/04 to 2007/08

Enrollment by Gender

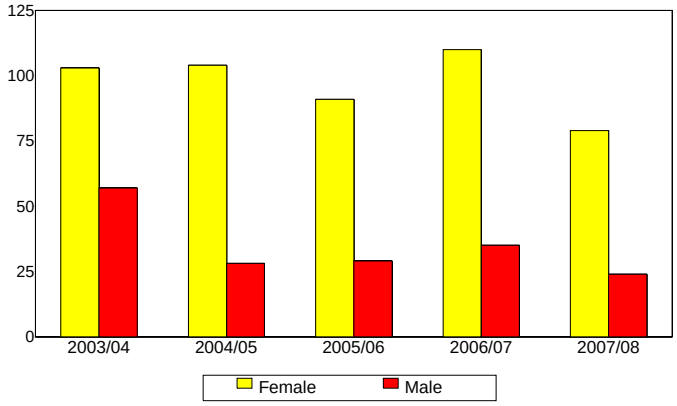

Enrollment by Ethnicity

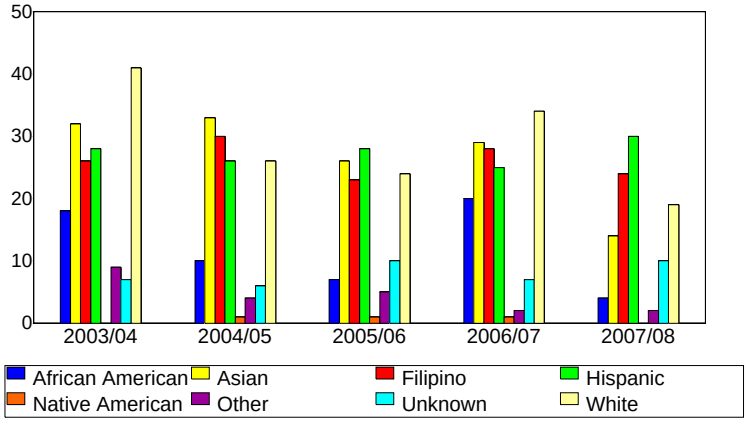

Enrollment by Student Age

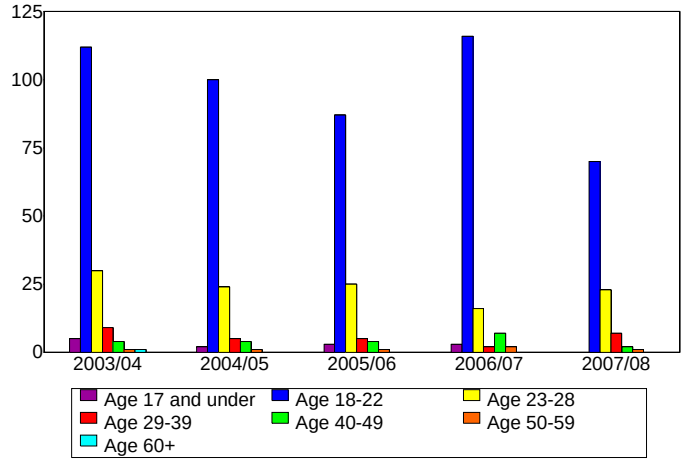

Enrollment by Enrollment Status

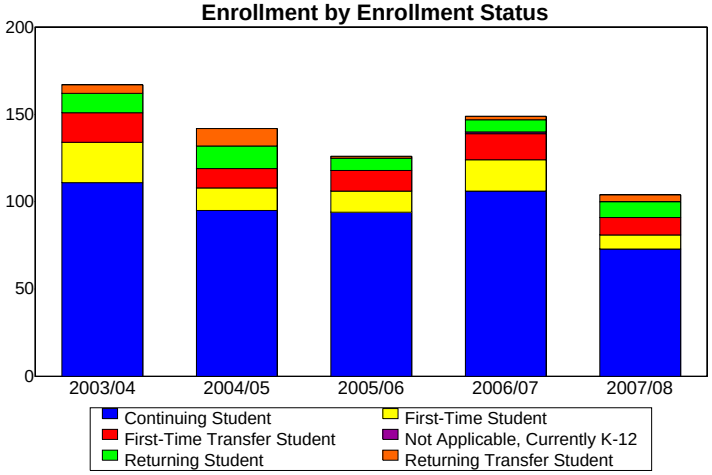

Enrollment by Course-Taking Pattern

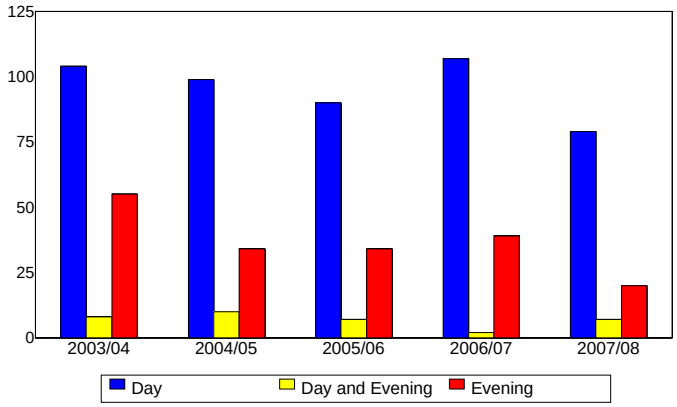

Enrollment by Educational Goal

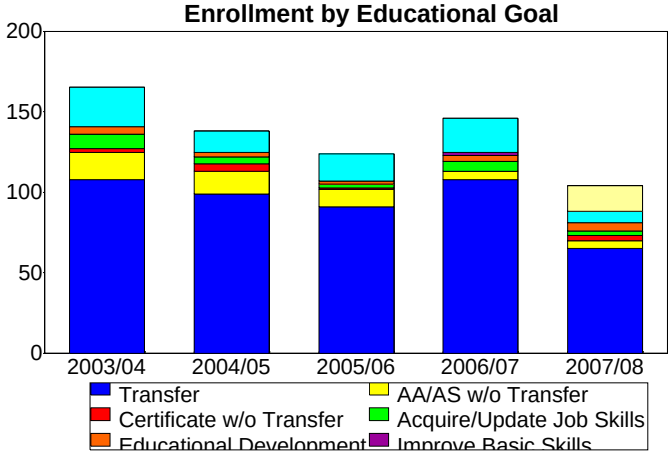

Source: SMCCCD Data Warehouse