Skyline College Awards Conferred 2003/04 to 2007/08

Awards by Type

	2003/04	2004/05	2005/06	2006/07	2007/08	Total
Associate Degree	352	375	402	450	454	2,033
Certificate - 30 to less than 60 units	54	66	33	28	41	222
Certificate - Less than 30 units	482	449	459	423	456	2,269
Total	**888**	**890**	**894**	**901**	**951**	**4,524**

Awards by Gender

	2003/04	2004/05	2005/06	2006/07	2007/08	Total
Female	394	418	375	408	410	2,005
Male	493	469	517	489	537	2,505
Unreported	1	3	2	4	4	14

Awards by Ethnicity

	2003/04	2004/05	2005/06	2006/07	2007/08	Total
African American	32	30	28	21	22	133
Asian	217	248	264	247	289	1,265
Filipino	149	157	159	175	160	800
Hispanic	183	132	155	158	179	807
Native American	6	6	6	4	3	25
Pacific Islander	16	17	11	13	26	83
White	235	259	224	226	211	1,155
Other	21	22	26	29	26	124
Unreported	29	19	21	28	35	132

Awards by Age

	2003/04	2004/05	2005/06	2006/07	2007/08	Total
15-17	3		1			4
18-22	315	350	394	369	385	1,813
23-28	304	260	239	233	311	1,347
29-39	145	160	143	157	146	751
40-49	80	78	83	91	71	403
50-59	36	40	29	48	30	183
60+	5	2	5	3	8	23

Source: SMCCCD Data Warehouse

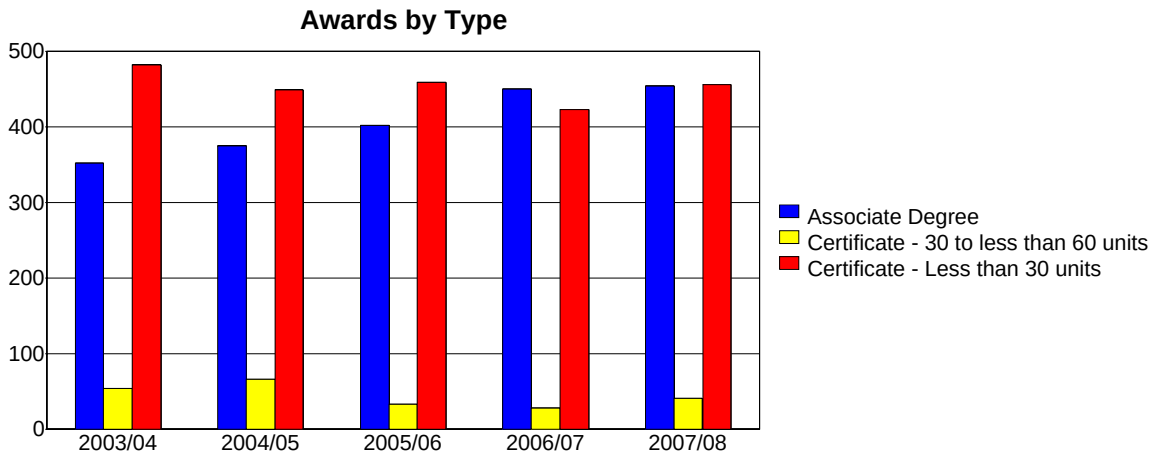

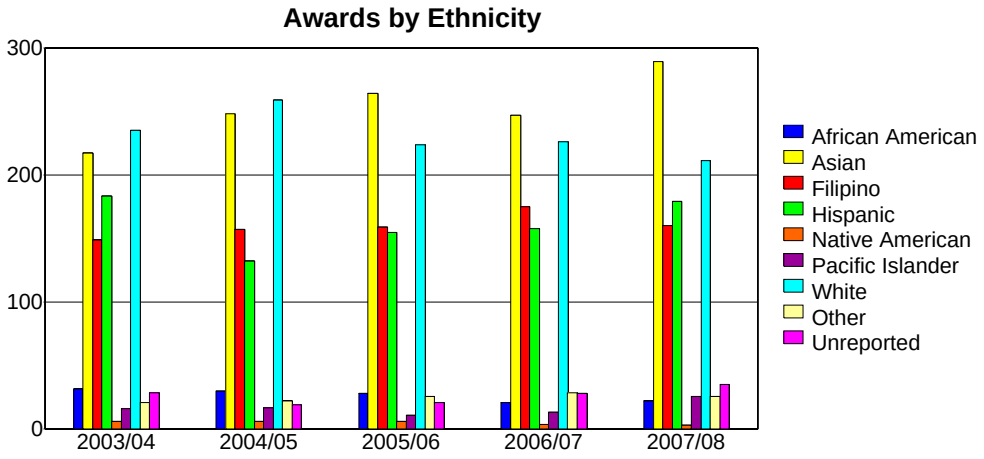
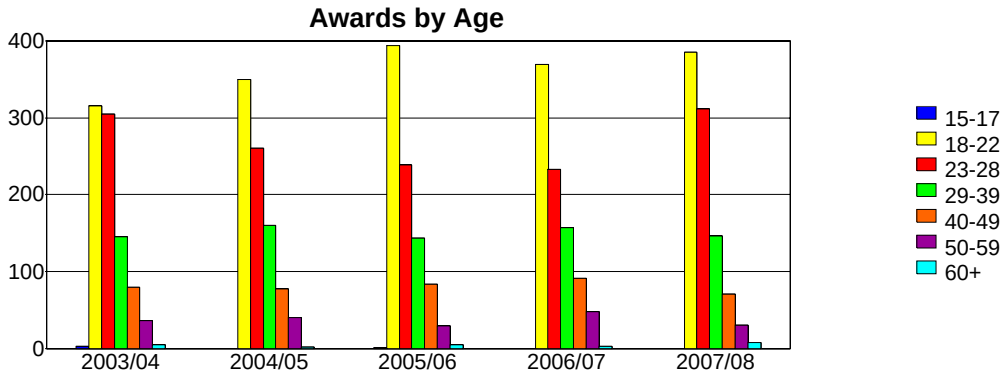
Source: SMCCD Data Warehouse